

Oil and Gas Related Major Projects

Summary

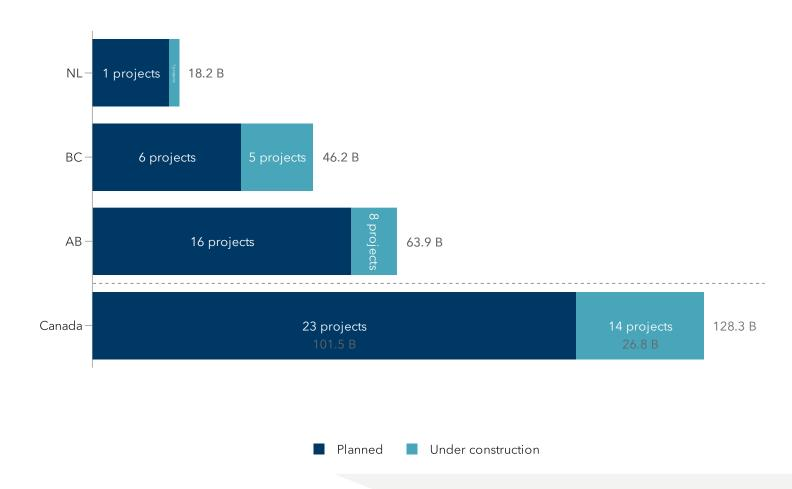
Total estimated capital spending on major upstream oil & gas-related projects (planned or under construction) in Canada is \$128.3 billion:

- \$101.5 billion (79%) is related to projects in the planning stage \$26.8 billion (21%) is related to
- projects under construction

The large majority of projects are in AB and BC.

Generational projects like LNG Canada have driven average project size highest in British Columbia (\$4.2 billion). Alberta, with 24 projects-nearly twice BC's total-tends to have smaller-scale projects on average (\$2.7 billion).

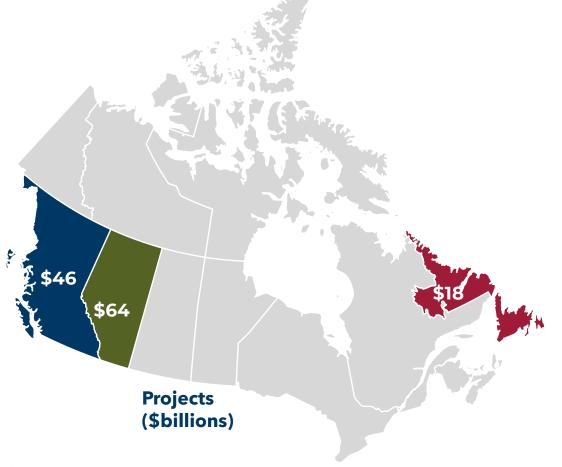
Capital and project count by province (C\$ Billions)





The total estimated value of major oil and gas projects in Canada is \$128.3 billion

Capital spending on major oil and gas projects across Canada (\$billion)





Planned \$101.5 billion



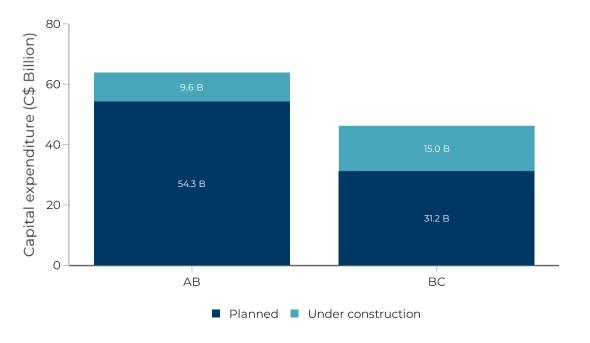
Under Construction \$26.8 billion



The majority of major oil and gas projects are located in Alberta and British Columbia

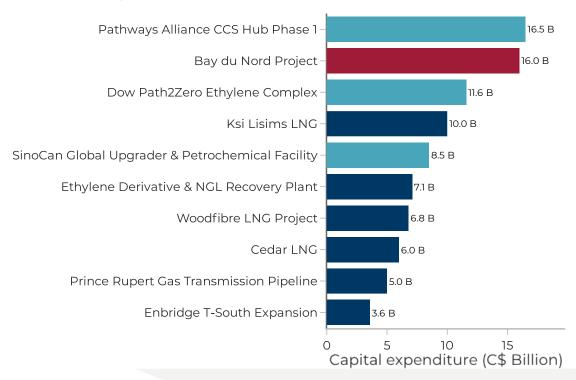
Capital investment in Alberta and British Columbia (\$billion)

Capital spend – Alberta vs B.C.



Top projects by capital investment (\$billions)

Top-10 capital projects





Methodology & Key Sources¹

METHODOLOGY

- **1.Project window:** Builds **planned or under construction** with capital spend scheduled **2024-2035**
- **2.Value chain:** Includes **up-, mid- and down-stream** oil & gas facilities (extraction, in-situ, pipelines/LNG, refineries & petro-chem).
- **3.Materiality bar:** ≥ **\$50 million CAD** total cost (Federal NRCan energy threshold) → filters out maintenance-level work.
- **4.Data pull:** Latest editions of the NRCan, Alberta, B.C. & Atlantic major-project inventories, plus Oil Sands Magazine; duplicates merged, newest cost kept.
- **5.Currency rule:** CAPEX kept in **billions of CAD as reported**; any USD figures were converted at the Bank of Canada 2023 average rate (1 USD = 1.34 CAD).
- **6.Exclusions:** Projects **on hold, cancelled or already operating** are removed; numbers will shift as scopes firm-up or slip.

SOURCES

Government of Canada - Major Projects Inventory (NRCan)

Government of Canada (2024). Open Data: Dataset f5f2db55-31e4-42fb-8c73-23e1c44de9b2.

https://open.canada.ca/data/en/dataset/f5f2db55-31e4-42fb-8c73-23e1c44de9b2

Alberta - Major Projects Inventory

Government of Alberta (2024). *Major Projects*. https://majorprojects.alberta.ca/#/

Atlantic Economic Council - Major Projects Inventory

Atlantic Economic Council (2024). *Publications / Major Projects*. https://atlanticeconomiccouncil.ca/page/Publications

Oil Sands Magazine - Project Tracker

Oil Sands Magazine (2024). *oilsandsmagazine.com*. https://www.oilsandsmagazine.com/

British Columbia - Major Projects Inventory

BC Energy Regulator (2024). *Major Projects*. https://www.bc-er.ca/what-we-regulate/major-projects/



¹ This summary provides a snapshot of significant projects related to the upstream, midstream and downstream oil & gas industry in Canada over the next 10 years. Data are compiled from the Government of Canada Major Projects Inventory, Alberta Major Projects Inventory, British Columbia Major Projects Inventory and Atlantic Economic Council Major Projects Inventory. Information from these sources may not be current in all instances.